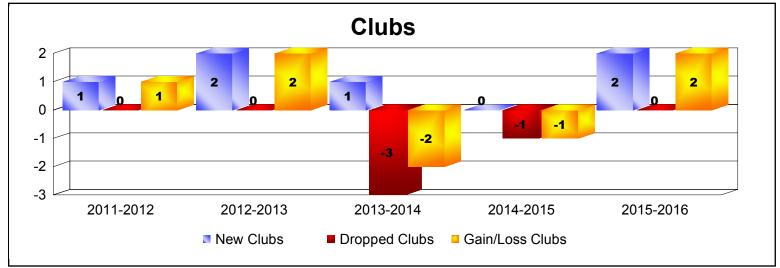
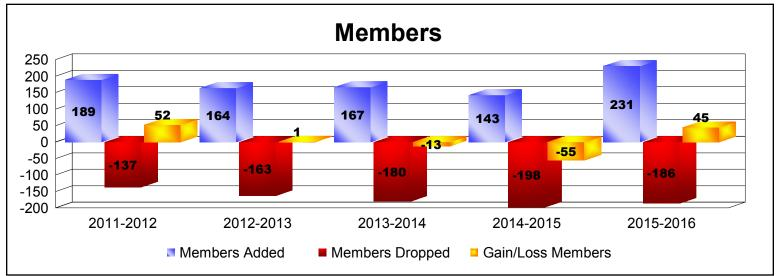
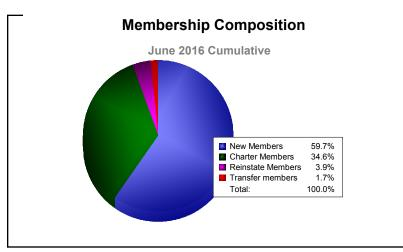
District LD 6

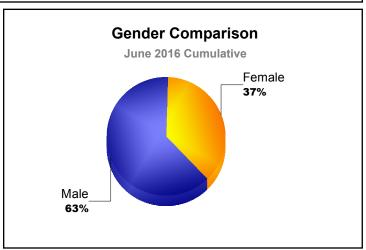
As of June 2016 Cumulative

Year	New Clubs	Dropped Clubs	Gain/ Loss Clubs	New Members	Charter Members	Reinstate Members	Transfer Members	Total Member Added	Total Members Dropped	Gain/ Loss Members
2011-2012	1	0	1	158	20	11	0	189	-137	52
2012-2013	2	0	2	86	52	22	4	164	-163	1
2013-2014	1	-3	-2	119	23	24	1	167	-180	-13
2014-2015	0	-1	-1	120	13	10	0	143	-198	-55
2015-2016	2	0	2	138	80	9	4	231	-186	45
Average	1	-1	0	124	38	15	2	179	-173	6









MBR0065 Page 1 of 1 9/15/2016 10:46:42AM